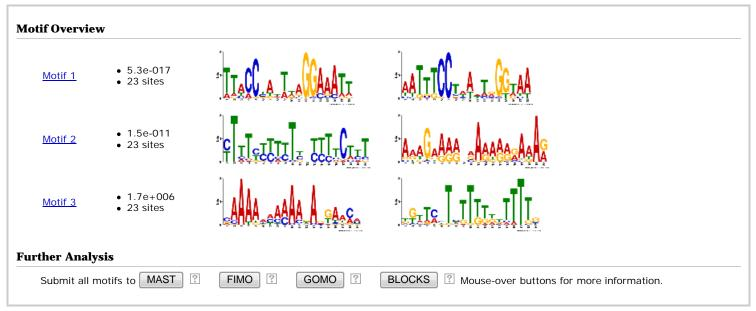


For further information on how to interpret these results or to get a copy of the MEME software please access <u>http://meme.nbcr.net</u>.

DISCOVERED MOTIFS | BLOCK DIAGRAMS OF MOTIFS | PROGRAM INFORMATION | EXPLANATION

DISCOVERED MOTIFS



MOTIF 1

Summary ?	Sequence Logo ?					
	Image: standard complement Download LOGO ? Orientation: standard standard register Townload LOGO ? Orientation: standard standard register Standard Height: 7.5 cm Download					
Regular expression 🛽						
TT[AT]CC[CT]A[TA][TA][T	A]AGGAAAT[TA]					
Further Analysis ?						
Submit this motif to MA information.	ST ? FIMO ? TOMTOM ? GOMO ? BLOCKS ? Mouse-over buttons for more					
Data Formats						
View the motif in 🔘 PSPN i Dide	1 Format 🔋 💿 PSSM Format 🤋 💿 BLOCKS Format 🔋 💿 FASTA Format 🤋 💿 Raw Format 🤋 or					
Sites ?						
Click on any row to highlig Name Strand Start YFL026W - 276						


Next Top

Page 2	2
--------	---

YJL194W	+	322	3.42e-10	GATCAGGAAA	TTACCCACTTAGGAAATT	GAGTTGGCTG
YDR461W	+	272	7.20e-09	GAGTGTGTAA	TTACCCAAAAAGGAAATT	TACATGTTAA
YBR202W	+	270	1.19e-08	CTTAACTAAT	TTACCCAGAAAGGAAATT	TCCTTATAAG
YKL209C	+	296	2.08e-08	TGCCATGTAA	TTACCTAATAGGGAAATT	TACACGCTGC
YJL159W	+	116	7.71e-08	GATCTTACTA	TTTCCTATTTCGGAAATT	ATTAAAGACA
YER111C	+	48	8.95e-08	CGCCTGCTTA	TTTCCCGTTTAGGAAATA	AATGGTTAAC
YNL145W	+	255	1.15e-07	AAGCATGTAT	TTACCTATTCGGGAAATT	TACATGACAT
YIL015W	+	242	2.16e-07	TGGCATGTAA	TTACCGTAAAAGGAAATT	ACATGGCGAG
YDR403W	-	457	2.16e-07	CGACAAAGCT	TTACCGAATTAGGATATT	AACAAATTGT
YPR113W	+	315	5.85e-07	CCGCACGTAA	ATCCCTATTACGGAAATT	ATTTCTCAAT
YLR274W	+	345	7.20e-07	GTGTGGCGTG	TTTCCCTTTTAGGAAAAG	TGATTACTTG
YJL157C	+	244	7.92e-07	TTCACCGAAA	ATACCTAAAAAGGAAATA	GGCAATAAAA
YAL040C	-	381	1.54e-06	CAGAGGAGTT	AAACCGAATGAGGAAATG	CAATGGATAC
YKR066C	+	375	2.19e-06	AAGCCGGCTG	TTACCAATTTAGGAAAGG	ACCCTGGAGC
YDR146C	+	181	2.19e-06	TTTCGTACTT	TAACCTGTTTAGGAAAAA	GGTAAACAAT
YKL178C	+	444	3.31e-06	TTATTGCTTT	TTAACTTTAGAGGCAATT	AAATTTGTGT
YBR160W	-	264	5.25e-06	TGGCGTTTGT	TGCCCTAATAAGGCCATA	TATGTATATA
YGL008C	+	33	7.51e-06	TTTTTTTTTT	TTTACCTCTGTGGAAATT	GTTACTCTCA
YGR108W	-	370	2.15e-05	TCTAAACAGC	TGCACCAGTTAGCAACTT	TAATAGTTTT
YNL277W	-	152	3.10e-05	GTGTGGCGCC	TTCCGCAGTGAGGCGCAT	CACGTGAAAA
YPR119W	+	361	4.97e-05	TTAGATTCTT	TTAACGACATTGGAGAAA	TTTTAATCAT
YKR097W	-	143	5.19e-05	TAAGCTTTAC	AATCCTGTTTGGGGCCCTT	TATCCGCCTA

Block Diagrams

The height of the motif "block" is proportional to -log(p-value), truncated at the height for a motif with a p-value of 1e-10. Click on any row to highlight sequence in all motifs. Mouse over the center of the motif blocks to see more information.



MEME

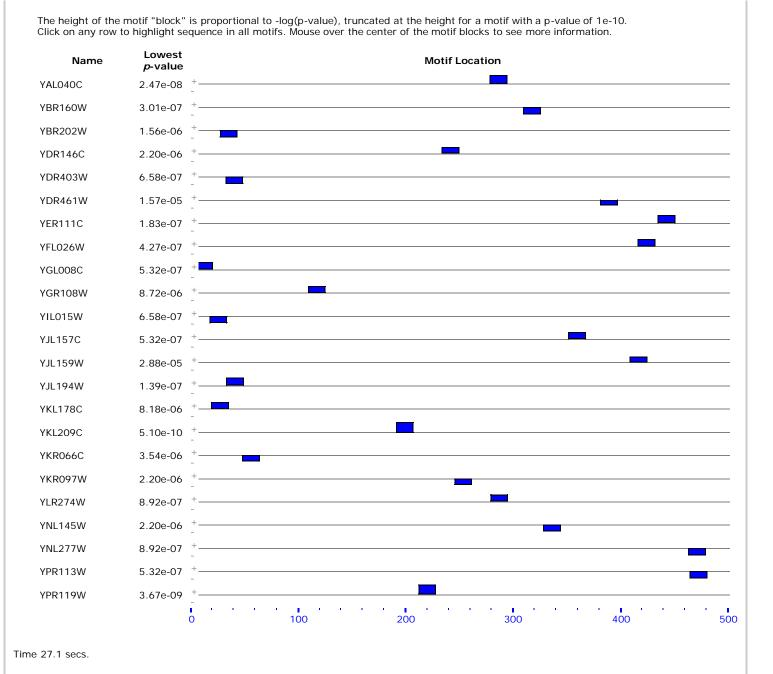


MOTIF 2

Time 13.8 secs.

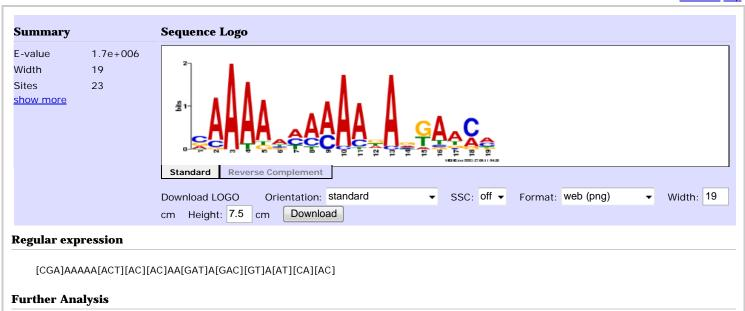
Previous Next Top

Width 20 Sites 23 show more	Summary		Sequence	e Logo
CONTROL INCLUSION CONTRULUS CONTRULUS CONTROL INCLUSION CONTROL INCLUSION CON	E-value Width Sites <u>show more</u>	20	Standard	LOGO Orientation: standard - SSC: off - Format: web (png) - Width: 20
Submit Nis motif No MAST FMO OMTOM GOMO BLOCKS Mouse-over buttons for more Description OMTOM GOMO BLOCKS Mouse-over buttons for more OMTOM OMTOM GOMO BLOCKS Mouse-over buttons for more OMTOM PSSM Format PSSM Format PSSM Format PASTA Format Raw Format or Strest VILOPOC 1 23 367e-00 GOTTTTTTCTTTTTTTCTCTTTTTTTTTTTTTTTTTTTT	Regular exp	ression		
Submit Nis motif No MAST FMO OMTOM GOMO BLOCKS Mouse-over buttons for more Description OMTOM GOMO BLOCKS Mouse-over buttons for more OMTOM OMTOM GOMO BLOCKS Mouse-over buttons for more OMTOM PSSM Format PSSM Format PSSM Format PASTA Format Raw Format or Strest VILOPOC 1 23 367e-00 GOTTTTTTCTTTTTTTCTCTTTTTTTTTTTTTTTTTTTT				
Submit this motif to MAST FIMO TOMTOM GOMO BLOCKS Mouse-over builtons for more information. Data Format PSSM Format PSSM Format BLOCKS Format FASTA Format Raw Format or Sites Sites Sites Sites Sites VIL206 to 10 AAATATGTTC CTTTCCTTTTTCTTTTTTTTTTTTTTTGGCCTC ATTCTGGCCT VIL206 to 133 .67-09 GTTATTTAT CTTTTCTTTTTTTTTTTTTTTTTTTTTTGGCCTCCTTT TTTGCGAAA VIL4040 to 212 2.04-00 AATAACTCTTAC CTTTTTTTTTCTCCTTTTTTTCTCTTT TTGGCCTCCTT VIL104W 34 1.39-07 ATAACTCTAC CTTTTTTTTTCTCATTTCCTTTTTTCTCTTT TTGGCCTCCTT TTTTCCGAAAT YUL194W 34 1.39-07 ATAACTCTAC CTTTTTTTTTCTCATT CTTTCCCTTT TTTCCGAAT YUL194W 34 1.39-07 ATAACCGATAC CTTTCCTTTTTCTCCTTT TTGGCCTCCTT TTGGCCTCCTT YUL194W 34 1.39-07 ATAACGATAC CTTTCCTTTTTCTCCTTT TTGGCCTCCTT YUL194W 310 3.01-07 TTTTCCCAATA CTTTGGCCTCCTTT			JILICIILICOLLIC	
Information. Definition of the product in PSPM Format PSPM Format BLOCKS Format FASTA Format Raw Format or white Product PSPM Format PSPM Format PSPM Format Raw Format or Sites Click on any row to highlight sequence in all motifs. Mark Strand Start Product Sties VKL200C 1 192 5.100-10 AAATATGTTC CTTTCCTTTTCTTTCTCTT ATTCTGGCACC VPR119W 1 213 3.670-09 GTTATTTATT CTTTCTTTTCTTTCTCTT TTGATTGAGC VAL040C 2 279 2.476-08 TTCTATTTCT CTTTTCTTTTCCTCTTT TTGATTGAGC VAL040C 2 279 2.476-08 TTCTATTTCT CTTTTCTTTTCCCCTCTTT TTTCTCTGTA VL194W 1 34 1.390-07 ATTCATCTCCTC CTCTTTTTCCCCTCTT CTTTCCTCTGTA VL194W 1 34 1.390-07 ATTCATCTCCTC CTTTTCTCTCCCTCTT CTGTCCCTCT VFR160W 3 310 3.010-07 TTTTCCAAAT TTTTCCTTTTTTCCCTTT TTGCTGTT VFL26W 4 417 4.276-07 AAATACGTCT CTTTTCTTTTCCCTCTCT TGTGCCGCT VFL57C 4 352 5.320-07 GCTTT TTTTCCTTTTTCCTTTTTCCTCTGTGGCTCGTT VFL26W 5 417 4.276-07 AAATACGCC CTTTTCCTTTTTCCTCTCTTTTTTTTTTT	Further Ana	lysis		
View the motif in PSSM Format BLOCKS Format FASTA Format Rew Format or Sites Stard 510 Sites			MAST	FIMO TOMTOM GOMO BLOCKS Mouse-over buttons for more
Hde Sites Sites CTC on any row to highlight sequence in all motifs. Name Strand Statt P-value Sites YKL209C + 192 5.10e-10 AATATGTTC CTTTCTTTTTTTTTTTTTTTTTTTTTTTTT	Data Forma	ts		
Sites Sites YKL209C + 192 5.10e-10 AAATATGTC CTTTCCTTTTTCTTTTTTTTTTTTTTTTTTTTTTTTT		motif in 🔘	PSPM Format	PSSM Format BLOCKS Format FASTA Format Raw Format or
NameStrand Start <i>p</i> -valueSitesYKL209C+1925.10e-10AAATATGTTCCTTTCCTTTTCTTTTCTTTTTTTTGTCACCCCYPR119W+2133.67e-09GTTATTTATTCTTTCTTTTTTTTTTTTTTTTTTTTTTTTTTGATTGACCYAL040C+2792.47e-08TTCTATTTCCTTTTCTTTTTTCTTTTTTTTTTTTTTTTTTTTTTTT	Sites			
YKL209C+1925.10e-10AAATATGTTCCTTTCCTTTTTCTTTTTTTTTTTTTTTTTTTTGACCACYPR119W+2133.67e-09GTTATTTATTCTTTTCTTTTTTTTTTTTTTTTTTTTTGAGCYAL040C+2792.47e-08TTCTATTTCCTTTTCTTTTTTTCTGGCTTCTTTTTTCTGATTYL194W+341.39e-07ATATCTTCACCTCTTTTTTTCTGGCTTCCTTTYE111C+4351.83e-07ATTAACTCTTCTTTTCTTTTTTCTCATTYBR160W-3103.01e-07TTTTCCAAATTTTTCTCTTTTTTCTCACTTYKL26W+4174.27e-07AATACGATACCTTTTCTTTTTTTCTCACTTYBR160W-3525.32e-07GCTTTTTTTGTTTTGTTTCCATTYL157C+3525.32e-07GCTTTTTTTGTTTTTTTTTTTTTTTTTTTTTTTTTTTTTTTT	Click on a	iny row to I	nighlight sequenc	ce in all motifs.
YPR119W+2133.67e-09GTTATTTATTCTTTCTTTTTTTTTTTTTTTTTTTTTTTTTTTTTTTT	Name	Strand S	itart <i>p</i> -value	Sites
YAL040C+2792.47e-08TTCTATTTCTCTTTTCTTTTCTCCCCTCTTTTTCTCTGTAYJL194W+341.39e-07ATACTTCTACCTCTTTTTCTGGCTTCCTTTCTTTCCCTTAYER111C+4351.83e-07ATTAACTCTTCTTTCTTTTTCTCATTTCCCTTCTGTCCCTCTYBR160W-3103.01e-07TTTTCCAAATTTTTCCTCTTTTTCTCATTTAGGTTCGTTYFL026W+4174.27e-07AATACGATACCTTTTCTTTTTTCTCACTTGGCTATAAATTYPR113W-4655.32e-07TACTATCACACCTTTCCTTTTTTTTTTTTTTTTTTTTTTTTTTTTTTT	YKL209C	+	192 5.10e-10	AAATATGTTC CTTTCCTTTTCTTCTCT ATTCTGCCAC
YJL194W+341.39e-07ATACTTCTACCTCTTTTTCTGGCTTCCTTTCTTTCCCTTAYER111C+4351.83e-07ATTAACTCTTCTTTTCTTTTCTCATTCTGTCCCTCTYBR160W-3103.01e-07TTTTCCAAATTTTTCTCTTTTTTCTCATTTAGGTTCGTTYFL026W+4174.27e-07AATACGATACCTTTTCTTTTTCTCACTGCTCTGGCTATAATTYPR113W-4655.32e-07TACTATCACACTTTCCCTTTTTTGTCACTCTGTCTTGAAGGCYJL157C+3525.32e-07GCTTTTTTTGTTTTTTTTTTTTTTTTTTTTTTTTTTTTTTTT	YPR119W	/ +	213 3.67e-09	GTTATTTATT CTTTCTTTTCTTTCTTTT TTGATTGAGC
YER111C+4351.83e-07ATTAACTCTTCTTTCTTTCTCATTTCCCATTCTGTCCCTCTYBR160W-3103.01e-07TTTTCCAAATTTTTCTCTTTTTTCTCATTTAGGTTCGTTYFL026W+4174.27e-07AATACGATACCTTTTCTTTTTCACCTGCTCTGGCTATAATTYPR113W-4655.32e-07TACTATCACACTTTCCTTTTTGTCACTCTGGCTTGAGAGGYL157C+3525.32e-07GCTTTTTTTGTTTCTGTTTCCTTTTTTTTTTTTYIL015W-186.58e-07TTATGACGCCTTTCCTTTTTCTTCTTTTTTTTTTTTTTTTTTTTTT	YAL040C	+	279 2.47e-08	
YBR160W-3103.01e-07TTTTCCAAATTTTTCTCTTTTTTCTCATTTAGGTTCGTTYFL026W+4174.27e-07AATACGATACCTTTTCTTTTCACCTGCTCTGGCTATAATTYPR113W-4655.32e-07TACTATCACACTTTCCCTCTTATTTACAATACTTGAAGGCYL157C+3525.32e-07GAAAATAAAACTATCCTTTTTGTTCACTCTGTCTTGAGAGGYGL008C+55.32e-07GCTTTTTTTGTTTTGTTTCTGTTTCCTTTTTTTTTTTTTTYIL015W-186.58e-07TTTATGACGCCTTTCCTTTTTCTTTTTTTTTTTTTTTTTTTTTTTTT	YJL194W	+	34 1.39e-07	
YFL026W+4174.27e-07AATACGATACCTTTTCTTTCACCTGCTCTGGCTATAATTYPR113W-4655.32e-07TACTATCACACTTTCCCTCTTATTTACATTACTTGAAGGCYJL157C+3525.32e-07GCTTTTTTTGTTTCTGTTTCCTTTTTTTTTTTTTYIL05W-186.58e-07TTTATGACGCCTTTCCTTTTTCTTTCTTTCTTTTTTTTTTTTTTTTT	YER111C	+	435 1.83e-07	
YPR113W-4655.32e-07TACTATCACACTTTCCCTCTTATTTACATTACTTGAAGGCYJL157C+3525.32e-07GAAAATAAAACTATCCTTTTGTTCACTCTGTCTTGAGAGYGL008C+55.32e-07GCTTTTTTTGTTTCCTGTTTTCCTTTTTTTTTTTTTYIL015W-186.58e-07TTTATGACGCCTTTCCTTTTTTCCTTCAACGGCCTTCTTAYDR403W-336.58e-07ACCCCTTAAATTTTCTCATTGCTCTTCATTGAGGTGCATYNL277W-4648.92e-07TTATACTACGTTTTTTTTTTTTTTTTTTTTTTTTTTTTTTTTT				
YJL157C+3525.32e-07GAAAATAAAACTATCCTTTTTGTTCACTCTGTCTTGAGAGYGL008C+55.32e-07GCTTTTTTTGTTTCTGTTTTCCTTTTTTTTTTTTTYIL015W-186.58e-07TTTAGAGCGCTTTCCTTTTTCCTTCAAACGGCCTTCTTAYDR403W-336.58e-07ACCCCTTAAATTTTTTTCTTTCTTTCTTTTTTCCAAACGGCCTTCTAAYNL277W-4648.92e-07TTATACTACGTTTTTTTCTTCTTTCTTTTTTTTTCCAAATYL8274W+2808.92e-07GCCTTTAATTTTCTTCCTCTCACTCCCAGGTTAAYBR202W-281.56e-06TTAGAAATTACTTACTCTTTTTTTCTTCTTTCTTCTTCTTCTTTTYKN145W-3292.20e-06ATGCAACAGCTTTTTTTTTTGTGGTCTTCTATACCCTGCCCAYDR146C+2342.20e-06CTTATATACCTTTTTTTTGGCTCTTCTTGGCTATTCTTAYKR067C-493.54e-06TCGATCCAAGCTCGGCTCTCCTTTGGCTTCTTGGCTATTCTTAYKL178C+208.18e-06ACCAGAAGCGTTTCGGCTCTCCTCTGAGAAACGYR108W+1108.72e-06TTGTTGGGATTTCCTCATTCGTCTTCCTCTGCAGAAACGYDR461W-3821.57e-05TATGAAGACTCTATTTCATTTTTTTTTCACTCAAAGCTCAAYJL159W+4092.88e-05TCAATTTCGATTATGTCCTTCCTTTTTTTCCCTCTTTTACCTCAAAGCTCAA				
YGL008C+55.32e-07GCTTTTTTTGTTTCTGTTTCCTTTTTTTTTTTTTYIL015W-186.58e-07TTTATGACGCCTTTTCCTTTTCTTCTAACGGCCTTCTTAYDR403W-336.58e-07ACCCCTTAAATTTTCTCATTGCTCTCATTGAGGTTGCATYNL277W-4648.92e-07GCCTTTAATTTCTTCTCTCTCTCTCATCCCCAGGTTAAYBR202W-281.56e-06TTATACACGTTTTTCTCTCTCCCCCTCTCACTGCCTTCCTTYKR07W-2462.20e-06ATGCAACAGCTTTTTTTTGTGGGTCTTCTATACTCTGCCCAYKR066C-493.54e-06TCGATCCAAGTTCTCGGCTTTCTCTAAACGTTAAAYKL178C+208.18e-06ACCAGAAGCGTTCTGGGCTCTCCTCTAAACGTTAAAAYGR108W+1108.72e-06TATAGAAGACTCTATTTCATTTTTTTTTTTTCTCTCTTGCAGAAACGYL159W+4092.88e-05TCAATTTCGATTATGTCTCTCTTTTTTTTTTCTCTCTCAAGGTCAAA				
YIL015W-186.58e-07TTTATGACGCCTTTTCCTTTTTTCCTTCAACGGCCTTCTTAYDR403W-336.58e-07ACCCCTTAAATTTTCCCATTGCTCTCATTGAGGTTGCATYNL277W-4648.92e-07TTATACTACGTTTTTTCTTTCTTTCTTTTCTATTATTCCAAAATYLR274W+2808.92e-07GCCTTTAATTTCTTCTCCTCTCTCACTCCCAGGTTAAYBR202W-281.56e-06TTAGAATTTACTTACTCTTTTACCCTCTCTGTCTCTCGTAYNL145W-3292.20e-06ATGCAACAGCTTTTTCTTCTTCTTCTTTTTTTCTCCCCTATACTCTGCCCAYDR146C+2342.20e-06TAGCGACTAATTATCTTTTTTGGGCTTTCTTGGCTATTCTTAYKR066C-493.54e-06TCGATCCAAGCTCGGCTCCCCTTTTCTCAAACGTTAAAYKR178C+208.18e-06ACCAGAAGCGTTTCCTCATTCGTCTTCTCAAACGTTAAAYGR108W+1108.72e-05TATGAAGACTCTATTTCATTTTTTTTTTTCTTTTCACTCAAAGCTCAAGYJL159W+4092.88e-05TCAATTTCGATTATGTCCTTTTTACCTCAAAGCTCAAA				
YDR403W-336.58e-07ACCCCTTAAATTTTCTCATTGCTCTTCATTGAGGTTGCATYNL277W-4648.92e-07TTATACTACGTTTTTTCTTTCTTTTCTATTTATTCCAAATTYLR274W+2808.92e-07GCCTTTAATTTTCTTCTCCTCCTCTTCACTCCCAGGTTAAYBR202W-281.56e-06TTAGAATTTACTTACTCTTTTACCCTCTCGTCTCTCGTAYNL145W-3292.20e-06ATGCAACAGCTTTTTCTTCTCTCTCTCTTTACTCTGCCCAYKR097W-2462.20e-06CTTATATACCTTTTTTTTGTGGGTCTTCTATACTCTGCCCAYKR066C-493.54e-06TCGATCCAAGCTCGTCTTTGGGCTTCCTCTAAACGTTAAAYKL178C+208.18e-06ACCAGAAGCGTTTCCTCATTCGTCTCTCTCTAAACGTTAAAYGR108W+1108.72e-06TATGAAGACTCTATTTCATTTTTTTTTACTTGATTTCAAGCAYJL159W+4092.88e-05TCAATTCGATTATGTCCTTCCTTTTACCTCAAAGCTCAAA				
YNL277W-4648.92e-07TTATACTACGTTTTTTTTTTTTTTTTTTTTTTTTTTTTTTTTT				
YLR274W+2808.92e-07GCCTTTAATTTTCTTCTCCTCTCTCACTCCCAGGTTAAYBR202W-281.56e-06TTAGAATTTACTTACTCTTTTACCCTCTCTGTCTCTCGTAYNL145W-3292.20e-06ATGCAACAGCTTTTTCCTCTCGCTTTGTTCTTTTTCCTCTYKR097W-2462.20e-06CTTATATACCTTTTTTTTGTGGGTCTTCTATACTCTGCCCAYDR146C+2342.20e-06TAGCGACTAATTATCTTTCTTCTCTCCCTATAGATCTGCTCYKR066C-493.54e-06TCGATCCAAGCTCGGCTCCCCTTTTCTGGCTATTCTTAYKL178C+208.18e-06ACCAGAAGCGTTTCCTCATTCGTCTTCTCTAAACGTTAAAYGR108W+1108.72e-06TTGTTTGTGATTTCCTCATTCGTCTTCCTCTGCAGAAACGYDR461W-3821.57e-05TATGAAGACTCTATTTCATTTTTTACCTCAAAGCTCAAYJL159W+4092.88e-05TCAATTTCGATTATGTCCTTCCTTTTACCTCAAAGCTCAA				
YBR202W-281.56e-06TTAGAATTTA CTTACTCTTTACCCTCTC GTCTCGTAYNL145W-3292.20e-06ATGCAACAGC TTTTTCCTCTCGCTTTGTTC TTTTCCTCTCYKR097W-2462.20e-06CTTATATACC TTTTTTTGTGGGTCTTCTAT ACTCTGCCCAYDR146C+2342.20e-06TAGCGACTAA TTATCTTTCTTCTCTCCCTAT AGATCTGCTCYKR066C-493.54e-06TCGATCCAAG CTCGTCTTTTGGCTTTCTTG GCTATTCTTAYKL178C+208.18e-06ACCAGAAGCG TTCTGGCTCCCCTTTTCTCT AAACGTTAAAYGR108W+1108.72e-06TTGTTTGTGA TTTCCTCATTCGTCTTCCTC TGCAGAAACGYDR461W-3821.57e-05TATGAAGACT CTATTTCATTTTTACCTTG ATTTCCAGCAYJL159W+4092.88e-05TCAATTCGA TTAGTCCTTCCTTTTACCT CAAAGCTCAAA				
YNL145W-3292.20e-06ATGCAACAGC TTTTTCCTCGCTTTGTTC TTTTTCCTCTYKR097W-2462.20e-06CTTATATACC TTTTTTTGTGGGTCTTCTAT ACTCTGCCCAYDR146C+2342.20e-06TAGCGACTAA TTATCTTTCTTTCTCTCCCTAT AGATCTGCTCYKR066C-493.54e-06TCGATCCAAG CTCGTCTTTGGCTTTCTTG GCTATTCTTAYKL178C+208.18e-06ACCAGAAGCG TTCTGGCTCCCCCTTTTCCTC AAACGTTAAAYGR108W+1108.72e-06TTGTTTGTGA TTTCCTCATTCGTCTTCCTC TGCAGAAACGYDR461W-3821.57e-05TATGAAGACT CTATTTCATTTTTACCTG ATTTCAGCAYJL159W+4092.88e-05TCAATTCGA TTATGTCCTTCCTTTACCT CAAAGCTCAAA				
YKR097W-2462.20e-06CTTATATACCTTTTTTTGTGGGTCTTCTATACTCTGCCCAYDR146C+2342.20e-06TAGCGACTAATTATCTTTCTTTCTCCCCTATAGATCTGCTCYKR066C-493.54e-06TCGATCCAAGCTCGTCTTTGGCTTTCTTGGCTATTCTTAYKL178C+208.18e-06ACCAGAAGCGTTCTGGCTCCCCTTTTCTCTAAACGTTAAAYGR108W+1108.72e-06TTGTTTGTGATTTCCTCATTCGTCTTCCTCTGCAGAAACGYDR461W-3821.57e-05TATGAAGACTCTATTTCATTTTTTACTTGATTTTCAGCAYJL159W+4092.88e-05TCAATTTCGATTATGTCCTTCCTTTTACCTCAAAGCTCAA				
YDR146C+2342.20e-06TAGCGACTAA TTATCTTTCTTCTCCCTAT AGATCTGCTCYKR066C-493.54e-06TCGATCCAAG CTCGTCTTTTGGCTTTCTTG GCTATTCTTAYKL178C+208.18e-06ACCAGAAGCG TTCTGGCTCCCCTTTTCTCT AAACGTTAAAYGR108W+1108.72e-06TTGTTTGTGA TTTCCTCATTCGTCTTCCTC TGCAGAAACGYDR461W-3821.57e-05TATGAAGACT CTATTTCATTTTTTACTTG ATTTTCAGCAYJL159W+4092.88e-05TCAATTCGA TTATGTCCTTCCTTTTACCT CAAAGCTCAA				
YKR066C-493.54e-06TCGATCCAAGCTCGTCTTTGGCTTTCTTGGCTATTCTTAYKL178C+208.18e-06ACCAGAAGCGTTCTGGCTCCCCTTTTCTCTAAACGTTAAAYGR108W+1108.72e-06TTGTTTGTGATTTCCTCATTCGTCTTCCTCTGCAGAAACGYDR461W-3821.57e-05TATGAAGACTCTATTTCATTTTTTTACTTGATTTTCAGCAYJL159W+4092.88e-05TCAATTCGATTATGTCCTTTTTTACCTCAAAGCTCAA				
YKL178C+208.18e-06ACCAGAAGCG TTCTGGCTCCCCTTTTCTCT AAACGTTAAAYGR108W+1108.72e-06TTGTTTGTGA TTTCCTCATTCGTCTTCCTC TGCAGAAACGYDR461W-3821.57e-05TATGAAGACT CTATTTCATTTTTTACTTG ATTTTCAGCAYJL159W+4092.88e-05TCAATTTCGA TTATGTCCTTCCTTTACCT CAAAGCTCAA				
YGR108W +1108.72e-06TTGTTTGTGA TTTCCTCATTCGTCTTCCTC TGCAGAAACGYDR461W -3821.57e-05TATGAAGACT CTATTTCATTTTTTTTCATTG ATTTTCAGCAYJL159W +4092.88e-05TCAATTTCGA TTATGTCCTTCCTTTTACCT CAAAGCTCAA				
YDR461W - 382 1.57e-05 TATGAAGACT CTATTTCATTTTTTACTTG ATTTTCAGCA YJL159W + 409 2.88e-05 TCAATTTCGA TTATGTCCTTCCTTTTACCT CAAAGCTCAA				
YJL159W + 409 2.88e-05 TCAATTTCGA TTATGTCCTTCCTTTTACCT CAAAGCTCAA				
			2.006-00	



MOTIF 3

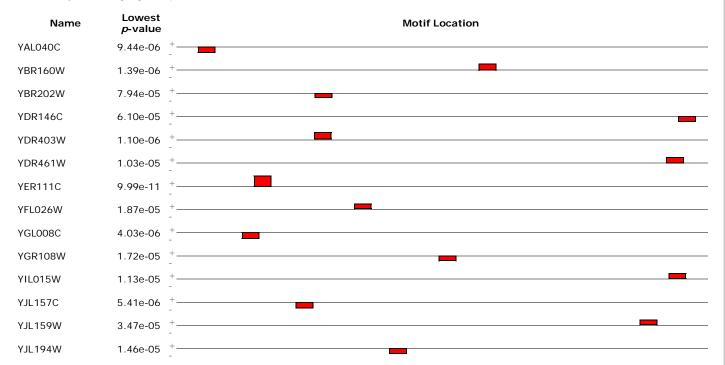
Previous Top



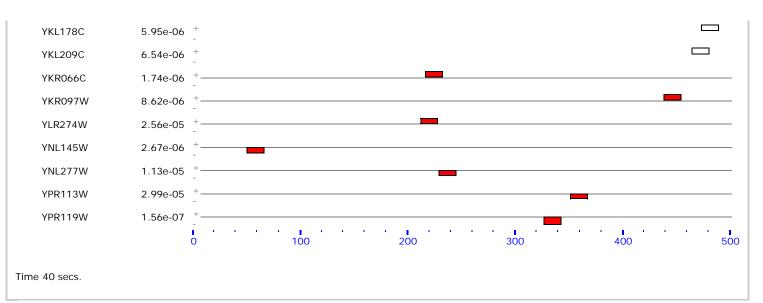
MEME

information											
a Formats View the motif in O PSPM Format O PSSM Format O BLOCKS Format O FASTA Format O Raw Format C											
 Hide 	iotii in	O PSPIV	Format	PSSW Forma	at 🔘	BLUCKS Forma	l		าลเ	log Raw Format	
5											
Click on ar	y row t	o highlig	ght sequenc	e in all motifs.							
Name	Strand	Start	<i>p</i> -value			Sites					
YER111C	+	80	9.99e-11	GTTAACCTAA	CAAAAA	AAAAAGAGG	AACA	AGGACTAA	GA		
YPR119W	-	327	1.56e-07	TCTAAAAGGA	СААААА	TACAAAAGG	AAAA	CAGATGCT	CA		
YDR403W	+	136	1.10e-06	AATTGATCGA	AAAAAG	CAAACCAGG	AACC	CCTCACAA	AT		
YBR160W	+	289	1.39e-06	GCAACAAACG	CCAAAA	ATAAAAAC	AACC	TAAATGAG	AA		
YKR066C	+	217	1.74e-06	AATGGAAATT	CCAAAG	CCAAAGAAI	ATCC	TGCTTTGT	CA		
YNL145W	-	51	2.67e-06	TGATGAAACT	GAAAAA	ТААААААТ	AAAC	AGTCTGGT	CT		
YGL008C	-	69	4.03e-06	TTGGAATAAA	CAAAAC	AAACAAACG	AACT	AAAGAGTG	TG		
YJL157C	-	119	5.41e-06	TGCCCGCCTA	ACAAAA	CCAAAGAGG	TAAA	TGAAAGTA	AA		
YKL178C	+	474	5.95e-06	ATTTGTGTAG	GAAAGG	CAAAATACI	ATCA	AAATTTTC	A		
YKL209C	+	465	6.54e-06	AAGTGCCGCT	GAAAAT	TCCACTAGO	AAAC	AAAGAACA	AG		
YKR097W	+	439	8.62e-06	TTGTTTAACT	C AAAAA	ТААААААА	AAAA	CCAAACTC	AC		
YAL040C	-	28	9.44e-06	GTAGGAGGAA	GAAAAA	AAAAAGATG	AGGG	CAAAAACC	CA		
YDR461W	+	464	1.03e-05	GTTTCTCGGA	TAAAAC	CAAAATAAG	TACA	AAGCCATC	GA		
YNL277W	-	230	1.13e-05	GGGTGTGTGC	CAAATC	CAAACGATI	'AACA	TGACTTAG	TT		
YIL015W	+	466	1.13e-05	AAAATCATAC	CAAAAT	AAAAAGAG <mark>T</mark>	GTCT	AGAAGGGT	CA		
YJL194W	-	206	1.46e-05	CAACTAGTTT	CAAAAC	А <mark>С</mark> ААСАААТ	CGCA	AGCCAGAC	AT		
YGR108W	-	252	1.72e-05	GGCCGAATGT	АААААА	CACAATACA	ACCA	AAATTGCC	TA		
YFL026W	+	173	1.87e-05	TCCTGCTTTG	CAATGA	AA <mark>C</mark> AATAGI	ATCC	GCTAAGAA	TT		
YLR274W	+	213	2.56e-05	AGTAAACTGT	CAATAT	CAAAAACGI	'AACA	ATTGATTC	AA		
YPR113W	-	352	2.99e-05	TCCTCGAGAC	GGAAAA	AACAATAGG	AGGG	GCTTTCCC	TA		
YJL159W	+	439	3.47e-05	CAAAGCTCAA	AAAAAT	ATCAATAAG	AAAC	TCATATTC	СТ		
YDR146C	-	475	6.10e-05	TCTTTTTC	GAAAAA	ACAATGACO	TTAA	TATTTTAT	TT		
YBR202W	_	137	7.94e-05	TGTTATTGAG	АЛААТА		CGCT	таттатат	TC		

The height of the motif "block" is proportional to -log(p-value), truncated at the height for a motif with a p-value of 1e-10. Click on any row to highlight sequence in all motifs. Mouse over the center of the motif blocks to see more information.



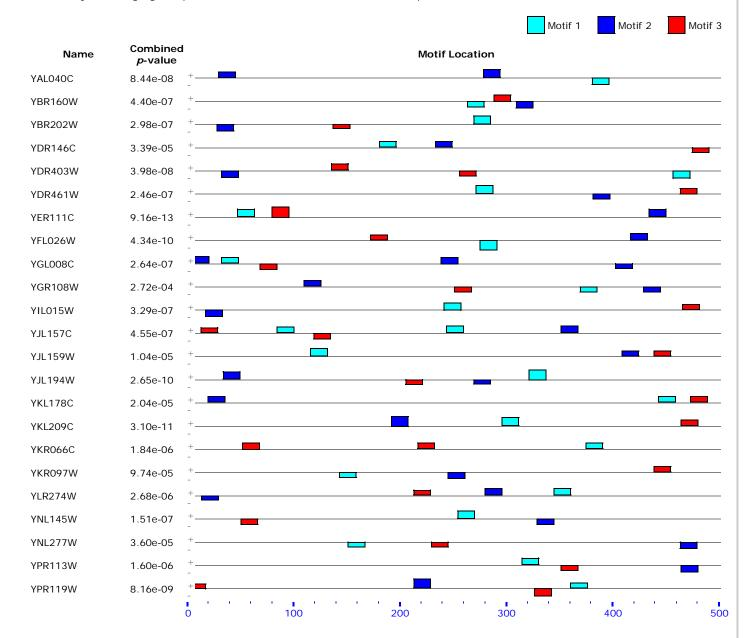
Top



ALL MOTIFS

Combined Block Diagrams

Non-overlapping sites with a *p*-value better than 0.0001. The height of the motif "block" is proportional to -log(*p*-value), truncated at the height for a motif with a *p*-value of 1e-10. Click on any row to highlight sequence in all motifs. The motif blocks have tool tips with more information.



Motif 1 Motif 2 Motif 3

Тор

Тор

MEME version

4.6.1 (Release date: Mon Mar 21 13:41:45 EST 2011)

Reference

Timothy L. Bailey and Charles Elkan, "Fitting a mixture model by expectation maximization to discover motifs in biopolymers", Proceedings of the Second International Conference on Intelligent Systems for Molecular Biology, pp. 28-36, AAAI Press, Menlo Park, California, 1994.

show training set...

Command line summary

meme sequences -sf promoters.txt -dna -mod oops -nmotifs 3 -minw 10 -maxw 20 -time 7200 -maxsize 60000 -revcomp -oc . -Letter frequencies in dataset A: 0.325 C: 0.175 G: 0.175 T: 0.325

Background letter frequencies (from dataset with add-one prior applied):

A: 0.325 C: 0.175 G: 0.175 T: 0.325

Stopping Reason

Stopped because nmotifs = 3 reached. Program ran on compute-0-8.local.

show model parameters...

EXPLANATION OF MEME RESULTS

The MEME results consist of

- The overview of all discovered motifs.
- Information on each of the motifs MEME discovered, including:
 - 1. A summary table showing the width, number of contributing sites, log likelihood ratio, statistical significance, information content and relative entropy of the motif.
 - 2. A sequence LOGO
 - 3. Downloadable LOGO files suitable for publication.
 - 4. A regular expression describing the motif.
 - 5. Some further analysis that can be performed on the motif.
 - A list of data formats describing the motif. 6.
 - The contributing sites of the motif sorted by *p*-value and aligned with each other. 7
- 8. The <u>block diagrams</u> of the contributing sites of the motif within each sequence in the training set.
 A <u>combined block diagram</u> showing an optimized (non-overlapping) tiling of all of the motifs onto each of the sequences in the training set. The version of MEME and the date it was released.
- The reference to cite if you use MEME in your research.
- A description of the <u>sequences</u> you submitted (the "training set") showing the name, "weight" and length of each sequence. The <u>command line summary</u> detailing the parameters with which you ran MEME. The reason why MEME <u>stopped</u> and the name of the CPU on which it ran.

- This explanation of how to interpret MEME results.

Motifs

For each motif that it discovers in the training set, MEME prints the following information:

Summary Table

This summary table gives the main attributes of the motif.

F-value

The statistical significance of the motif. MEME usually finds the most statistically significant (low E-value) motifs first. The E-value of a motif is based on its log likelihood ratio, width, sites, the background letter frequencies (given in the command line summary), and the size of the training set. The E-value is an estimate of the expected number of motifs with the given log likelihood ratio (or higher), and with the same width and site count, that one would find in a similarly sized set of random sequences. (In random sequences each position is independent with letters chosen according to the background letter frequencies.)

Width

The width of the motif. Each motif describes a pattern of a fixed with as no gaps are allowed in MEME motifs.

Sites

The number of sites contributing to the construction of the motif.

Log Likelihood Ratio

The log likelihood ratio of the motif. The log likelihood ratio is the logarithm of the ratio of the probability of the occurrences of the motif given the motif model (likelihood given the motif) versus their probability given the background model (likelihood given the null model). (Normally the background model is a 0-order Markov model using the background letter frequencies, but higher order Markov models may be specified via the -bfile option to MEME.)

Information Content

The information content of the motif in bits. It is equal to the sum of the uncorrected information content, R(), in the columns of the LOGO. This is equal relative entropy of the motif relative to a uniform background frequency model.

Relative Entropy

The relative entropy of the motif, computed in bits and relative to the background letter frequencies given in the command line summary. It is equal to the log-likelihood ratio (IIr) divided by the number of contributing sites of the motif times 1/1n(2),

Sequence LOGO

MEME motifs are represented by position-specific probability matrices that specify the probability of each possible letter appearing at each possible position in an occurrence of the motif. These are displayed as "sequence LOGOS", containing stacks of letters at each position in the motif. The total height of the stack is the "information content" of that position in the motif in bits. The height of the individual letters in a stack is the probability of the letter at that position multiplied by the total information content of the stack.

Note: The MEME LOGO differs from those produced by the <u>Weblogo</u> program because a **small-sample correction is NOT applied**. However, MEME LOGOs in PNG and encapsulated postscript (EPS) formats **with small-sample correction (SSC)** are available by clicking on the download button with "SSC" set to "on" under <u>Download LOGO</u>. The MEME LOGOs without small sample correction are similarly available. Error bars are included in the LOGOs with small-sample correction.

Modern web browsers supporting the canvas element and it's text manipulation functions as described in the html 5 standard, can render the sequence LOGOs without needing the images. The browsers which work with this feature are:

- Firefox 3.5 and above
- Safari 4 and above
- Google Chrome 4 and above

Unfortunately Internet Explorer 8 does not support any html 5 features.

The information content of each motif position is computed as described in the paper by Schneider and Stephens, "Sequence Logos: A New Way to Display Consensus Sequences" but **the small-sample correction**, e(n), is set to zero for the LOGO displayed in the MEME output. The corrected information content of position i is given by

where H(i) is the entropy of position i,

$$H(1) = - (Sum f(a,i) * log2[f(a,i)]).$$
 (2)

Here, f(a,i) is the frequency of base or amino acid a at position i, and e(n) is the small-sample correction for an alignment of n letters. The height of letter a in column i is given by

$$height = f(a,i) * R(i)$$
(3)

The approximation for the small-sample correction, e(n), is given by:

$$e(n) = (s-1) / (2 * ln(2) * n),$$
 (4)

where s is 4 for nucleotides, 20 for amino acids, and n is the number of sequences in the alignment.

The letters in the logos are colored as follows.

For DNA sequences, the letter categories contain one letter each.

NUCLEIC ACIDS	COLOR
A	RED
С	BLUE
G	ORANGE
Т	GREEN

For proteins, the categories are based on the biochemical properties of the various amino acids.

AMINO ACIDS	COLOR	PROPERTIES
A, C, F, I, L, V, W and M	BLUE	Most hydrophobic[Kyte and Doolittle, 1982]
NQST	GREEN	Polar, non-charged, non-aliphatic residues
DE	MAGENTA	Acidic
KR	RED	Positively charged
Н	PINK	
G	ORANGE	
Р	YELLOW	
Y	TURQUOISE	

J. Kyte and R. Doolittle, 1982. "A Simple Method for Displaying the Hydropathic Character of a Protein", J. Mol Biol. 157, 105-132.

Note: the "text" output format of MEME preserves the historical MEME format where LOGOS are replaced by a simplified probability matrix, a relative entropy plot, and a multi-level consensus sequence.

Download LOGO

Logos can be generated on the fly by the meme webservice and you may specify a number of options to customize them to your needs. The options are:

Orientation

Only valid for nucleotide motifs. Generate the standard view or the reverse complemented view of the motif.

Use small sample correction and show errorbars on the image. Small sample correction is used by the Weblogo program. Format

The format of the generated image. If the image is to be used on the web then png is recommend. If the image is to be published then eps is recommended.

Width

The width of the generated image in centimetres.

Height

The height of the generated image in centimetres.

Regular Expression

This is a regular expression (RE) describing the motif. In each column, all letters with observed frequencies greater than 0.2 are shown; lessfrequent letters are not included in the RE. MEME regular expressions are interpreted as follows: single letters match that letter; groups of letters in square brackets match any of the letters in the group. Regular expressions can be used for searching for the motif in sequences (using, for example, <u>PatMatch</u>) but the search accuracy will usually be better with the PSSM (using, for example <u>MAST</u>.)

Further Analysis

Either as a group or individually the motifs have a number of options for further analysis.

MAST

Finds the best matching positions for a set of motifs in each sequence provided to it, ranked by the combined score of each sequence. For more information about MAST please read the introduction.

FIMO

Finds all matches for a motif. For more information about FIMO please read the introduction.

томтом

Compares a single motif to a database of motifs. For more information about TOMTOM please read the introduction. GOMO

Identifies possible roles of DNA binding motifs. For more information about GOMO please read the introduction. BLOCKS

Submit to Blocks Multiple Alignment Processor where you can do several things like create phylogeny trees and search the blocks against a database of other blocks (protein only). For more information about BLOCKS Multiple Alignment Processor please visit the <u>website</u>.

Data Formats

The extracted data is avaliable in the following formats.

PSPM Format

The motif itself is a position-specific probability matrix giving, for each position in the pattern, the observed frequency ("probability") of each possible letter. The probability matrix is printed "sideways"--columns correspond to the letters in the alphabet (in the same order as shown in the simplified motif) and rows corresponding to the positions of the motif, position one first. The motif is preceded by a line starting with "letter-probability matrix:" and containing the length of the alphabet, width of the motif, number of occurrences of the motif, and the *E*-value of the motif.

Note: Earlier versions of MEME gave the posterior probabilities--the probability after applying a prior on letter frequencies--rather than the observed frequencies. These versions of MEME also gave the number of *possible* positions for the motif rather than the actual number of occurrences. The output from these earlier versions of MEME can be distinguished by "n=" rather than "nsites=" in the line preceding the matrix.

PSSM Format

The position-specific scoring matrix corresponding to the motif is printed for use by database search programs such as MAST. This matrix is a log-odds matrix calculated by taking 100 times the log (base 2) of the ratio p/f at each position in the motif where p is the probability of a particular letter at that position in the motif, and f is the background frequency of the letter (given in the <u>command line summary</u> section.) This is the same matrix that is used above in computing the p-values of the occurrences of the motif in the <u>Sites</u> and <u>Block</u> <u>Diagrams</u> sections. The scoring matrix is printed "sideways"--columns correspond to the letters in the alphabet (in the same order as shown in the simplified motif) and rows corresponding to the positions of the motif, position one first. The scoring matrix is preceded by a line starting with "log-odds matrix." and containing the length of the alphabet, width of the motif, number of characters in the training set, the scoring threshold (obsolete) and the motif *E*-value.

Note: The probability *p* used to compute the PSSM is *not* exactly the same as the corresponding value in the Position Specific Probability Matrix (PSPM). The values of *p* used to compute the PSSM take into account the motif prior, whereas the values in the PSPM are just the *observed* frequencies of letters in the motif sites.

BLOCKS Format

For use with <u>BLOCKS tools</u>.

FASTA Format

The FASTA format as described <u>here</u>. Raw Format

Just the sites of the sequences that contributed to the motif. One site per line.

Sites

MEME displays the occurrences (sites) of the motif in the training set. The sites are shown aligned with each other, and the ten sequence positions preceding and following each site are also shown. Each site is identified by the name of the sequence where it occurs, the strand (if both strands of DNA sequences are being used), and the position in the sequence where the site begins. When the DNA strand is specified, '+' means the sequence in the training set, and '-' means the reverse complement of the training set sequence. (For '-' strands, the 'start' position is actually the position on the **positive** strand where the site ends.) The sites are **listed in order of increasing statistical significance** (*p*-value). The *p*-value of a site is computed from the the match score of the site with the <u>position specific scoring matrix</u> for the motif. The *p*-value gives the probability of a random string (generated from the background letter frequencies) having the same match score or higher. (This is referred to as the **position** *p***-value** by the MAST algorithm.)

Block Diagrams

The occurrences of the motif in the training set sequences are shown as coloured blocks on a line. One diagram is printed for each sequence showing all the sites contributating to that motif in that sequence. The sequences are **listed in the same order as in the input** to make it easier to compare multiple block diagrams. Additionally the best *p*-value for the sequence/motif combination is listed though this may not be in ascending order as with the sites. The *p*-value of an occurrence is the probability of a single random subsequence the length of the motif, generated according to the 0-order background model, having a score at least as high as the score of the occurrence. When the DNA strand is specified '+', it means the motif appears from left to right on the sequence, and '-' means the motif appears from right to left on the complementary strand. A sequence position scale is shown at the end of each table of block diagrams.

Combined Block Diagrams

The motif occurrences shown in the motif summary **may not be exactly the same as those reported in each motif section** because only motifs with a position *p*-value of 0.0001 that don't overlap other, more significant motif occurrences are shown.

See the documentation for <u>MAST output</u> for the definition of position and combined *p*-values.